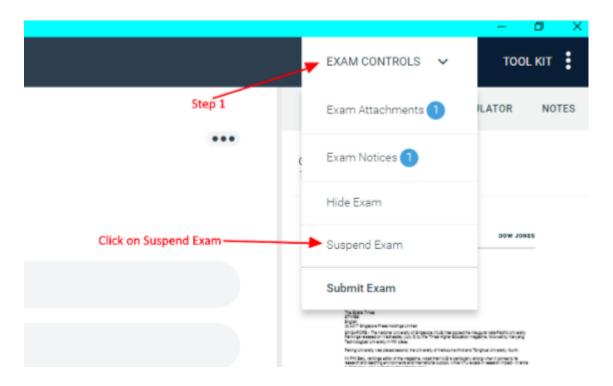
How do I suspend and resume an assessment?

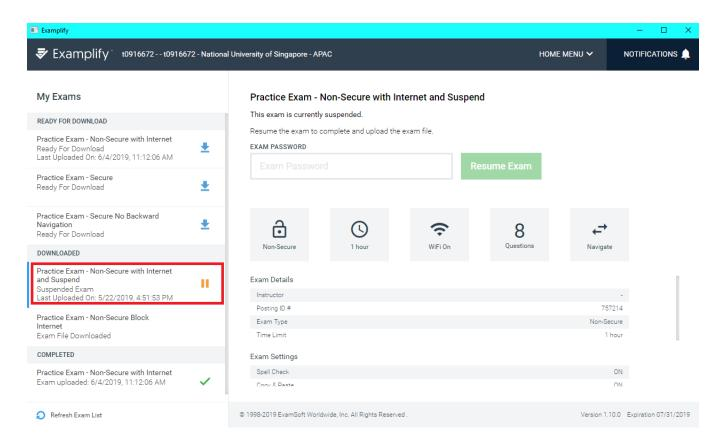
- Go to on the **top right of Examplify**.
 Click on Exam Controls

 - Click on Suspend Exam

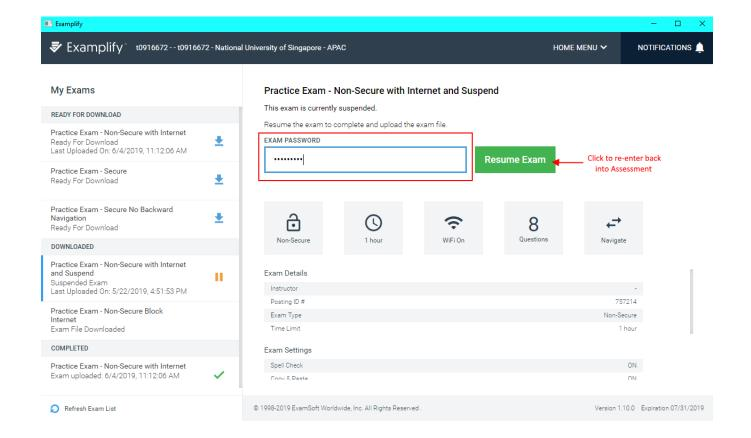


2. Examplify will pause the assessment timer and save your work.

3. To re-enter back into the assessment; select the correct exam file in Examplify.



4. Typed in the assessment password (which your lecturer gave you) to re-enter back into the suspended assessment.





Note:

If Examplify asks for the Assessment **RESUME CODE**, please approach your lecturer and send an email to citbox25@nus.edu.sg. A resume code will be generated for you and you are able to resume back your suspended assessment.